OpenAir[™] GCA Series, Spring Return,160 lb-in, Electronic Damper Actuators

Description

The OpenAir GCA Series spring return, 160 lb-in (18 Nm) electronic damper actuators provide modulating, two-position and floating control of building HVAC dampers.

Product Number	Operating Voltage			Control				Cables		Built-in Control Options			
	24 Vac ± 20%	24 Vdc ±10%	120 Vac ± 10%	0 to 10 Vdc	2 to 10 Vdc or 0 to 10 Vdc	Floating	2-position	Standard	Plenum	Position Feedback	Dual Auxiliary Switches	Signal Inversion	Offset 0 to 5 Vdc Span 2 to 30 Vdc
GCA121.1U	٠	٠					٠	٠					
GCA121.1P	٠	٠					٠		٠				
GCA126.1U	•	٠					٠	٠			•		
GCA126.1P	٠	٠					٠		٠		٠		
GCA221.1U			٠				٠	٠					
GCA226.1U			٠				٠	٠			٠		
GCA131.1U	٠	٠				٠		٠					
GCA131.1P	٠	٠				٠			٠				
GCA132.1U	٠	٠				٠		•		٠			
GCA132.1P	٠	٠				٠			٠	•			
GCA136.1U	٠	٠				٠		٠			•		
GCA136.1P	٠	٠				٠			٠		٠		
GCA151.1U	٠	٠			٠			٠		٠		٠	
GCA151.1P	٠	٠			•				٠	•		٠	
GCA156.1U	٠	٠			•			٠		•	٠	٠	
GCA156.1P	٠	٠			٠				٠	•	٠	٠	
GCA161.1U	٠	٠		٠				٠		٠			
GCA161.1P	٠	٠		٠					٠	٠			
GCA163.1U	٠	٠		٠				٠		٠			•
GCA163.1P	٠	٠		٠					٠	٠			•
GCA164.1U	٠	٠		٠				٠		٠	٠		•
GCA164.1P	٠	٠		٠					٠	٠	٠		•
GCA166.1U	٠	٠		٠				٠		٠	٠		
GCA166.1P	٠	•		•					•	•	•		



Features

- Brushless DC motor technology with stall protection
- Bi-directional fail-safe spring return
- · Patented self-centering shaft coupling
- Models available with dual independently adjustable auxiliary switches
- All modulating models offer built-in feedback
- Floating control models available with feedback potentiometer
- All metal housing
- Manual override
- 5° preload as shipped from factory
- Mechanical range adjustment capability by moving shaft coupling to desired position
- · Easily visible position indicator
- Precabled
- CE, UL60730, and cUL (C22.2 No. 24-93) listed



Technical Data

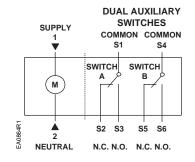
Technical Data						
24 Vac, 120 Vac Torque:	160 lb-in (18 Nm) running and spring return <360 lb-in (40 Nm) maximum	2-				
NOTE: At -25°F, spring	return is 142 lb-in (16 Nm)					
Runtime for 90°:	90 sec. operating, 15 sec. typical (30 sec. max.) closing on power loss					
Frequency:	50/60 Hz					
Power consumption: Running:	7 VA/5W (24 Vac/dc; GCA12x, GCA13x) 7 VA/5W (24 Vac/dc, GCA15x) 7 VA/5W (24 Vac/dc GCA16x) 8 VA (120 Vac GCA22x)	FI				
Power consumption:						
Holding	5 VA/3W (24 Vac/dc, GCA12x) 5 VA/3W (24 Vac/dc, GCA13x, GCA15x) 5 VA (24 Vac/dc, GCA16x) 6 VA (120 Vac, GCA22x)					
Equipment rating (24V):	Class 2 per UL/CSA					
Noise level:	<45 dBA (running)					
Angle of rotation:	90° nominal, 95° max.					
Shaft dimensions:	3/8-in to 1-in (8 to 25.6 mm) dia. 1/4-in to 3/4-in (6 to 18 mm) sq. 3/4-in (20 mm) min. length					
Operating temperature:	-25°F to 130°F (-32°C to 55°C)	0 1				
Storage temperature:	-40°F to 158°F (-40°C to 70°C)	21				
Ambient humidity:	95% rh (non-condensing)					
Pre-cabled connection:	18 AWG, 3 ft (0.9 m) long					
Enclosure:	NEMA 2, IP54 per EN 60 529					
Material:	Die cast aluminum alloy					
Agency listings:	CE, UL60730, cUL C22.2 No. 24-93					
Gear Lubrication:	Silicone-free					
Weight:	4.85 lb (2.2 kg)					
Dimensions:	11-13/16 in (300 mm) H 4-3/4 in (120 mm) W 2-7/8 in (72 mm) D					
Country of Origin	USA					
Typical Specifications						

Typical Specifications

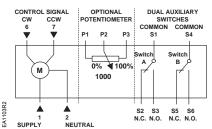
Spring-return damper actuators shall be the type that requires no connecting linkages. The spring return actuators shall have a selfcentering damper shaft coupling that assures concentric alignment of the actuator's output coupling with the damper shaft and be capable of direct mounting to a shaft up to a 1-inch diameter. Actuators shall use a brushless DC motor and provide stall protection throughout the full range of rotation. All spring return actuators shall be capable of both clockwise and counterclockwise spring return fail-safe operation using a continuously engaged mechanical return spring that returns the actuator to a fail-safe position in <20 seconds in response to a loss of power. All actuators shall provide a means of manually positioning the output coupling in the absence of power. Dual independently adjustable auxiliary switches must be integral to the actuator. All actuators must be precabled and provide an easily readable high contrast yellow on black position indicator. All actuators shall be UL60730 and CSA22.2 listed and manufactured under ISO 9002 and ISO 14000 procedures. Actuators shall be designed for a minimum of 60,000 full stroke cycles at the actuators rated torque and temperatures. Actuators shall be as manufactured by Siemens Industry, Inc.

Wiring Diagrams

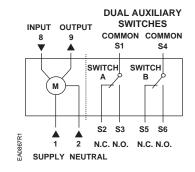
-Position, 24 Vac/dc:



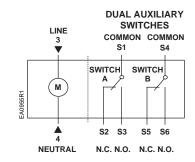
Floating, 24 Vac/dc:



0 to 10 Vdc, GCA16x, 24 Vac/dc; 2 to 10 Vdc, GCA15x, 24 Vac/dc:



2-Position, 120 Vac:



Information in this publication is based on current specifications. The company reserves the right to make changes as design improvements are introduced. OpenAir is a registered trademark of Siemens Schweiz AG. Product or company names mentioned herein may be the trademarks of their respective owners. © 2011 Siemens Industry, Inc.

Siemens Industry, Inc. Building Technologies Division 1000 Deerfield Parkway Buffalo Grove, IL 60089 USA + 1 847-215-1000 Your feedback is important to us. If you have comments about this document, please send them to sbt_technical.editor.us.sbt@siemens.com Document No. 154-001P25 Printed in the USA Page 2 of 2